

Modular Cooking Range Line 900XP 4-Eco Burner Gas Boiling Top, 10 kW

ITEM #	
MODEL #	
NAME #	
SIS #	
AIA #	



391641 (E9AARAAOME)

4-Burner EcoFlame (10 kW each) gas Boiling Top

Short Form Specification

Item No.

To be installed on open base installations, bridging supports or cantilever systems. High efficiency flower flame burners with continuous power regulation and optimized combustion. Flame failure device as standard on burners to protect against accidental extinguishing. EcoFlame pan detection system to save energy and to reduce unnecessary heat radiation in the kitchen. Exterior panels of unit in stainless steel with Scotch Brite finish. Pan supports in heavy duty cast iron. Extra strength work top in heavy duty 2 mm stainless steel. Right-angled side edges to allow flush-fitting junction between units.

Main Features

- Unit to be mounted on open base cupboards, bridging supports or cantilever systems.
- The four 10 kW high efficiency burners are available in 100 mm diameter with continuous power regulation from 2.2 kW to 10 kW.
- Gas appliance supplied for use with natural or LPG gas, conversion jets supplied as standard.
- Large sized pan support in cast iron (stainless steel as option) with long center fins to allow the use of the largest down to the smallest pans.
- Burners with optimized combustion.
- Flame failure device on each burner protects against gas leakage when accidental extinguishing of the flame occurs.
- Protected pilot light.
- The special design of the control knob system guarantees against water infiltration.
- IPX5 water protection.
- Suitable for countertop installation.
- Control knobs provide smooth, continuous rotation from min to max power level.

Construction

- AISI 304 stainless steel worktop, 2mm thick.
- Unit is 930 mm deep to give a larger working surface area.
- All exterior panels in Stainless Steel with Scotch Brite finishing.
- Model has right-angled side edges to allow flush fitting joints between units, eliminating gaps and possible dirt traps.

Sustainability



 Model is supplied with EcoFlame pan detection system, which reduces energy consumption - up to 20%* in gas savings - and unnecessary heat dispersion in the kitchen. (* based on internal tests performed by professional chefs in comparison vs corrispondent model without EcoFlame).

Optional Accessories

Junction sealing kit	PNC 206086 🗖
 Draught diverter, 150 mm diameter 	PNC 206132 🗖
 Matching ring for flue condenser, 150 mm diameter 	PNC 206133 □
 Support for bridge type installation, 800mm 	PNC 206137 □
 Support for bridge type installation, 1000mm 	PNC 206138 □
 Support for bridge type installation, 1200mm 	PNC 206139 🗖

APPROVAL:





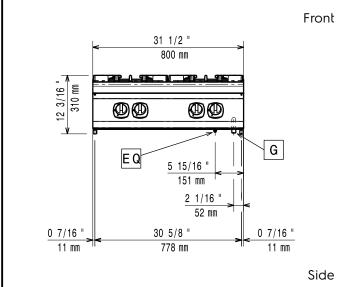
Modular Cooking Range Line 900XP 4-Eco Burner Gas Boiling Top, 10 kW

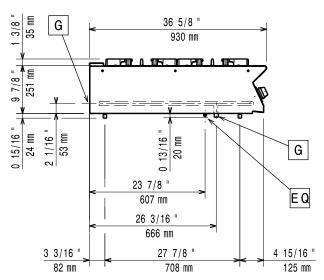
• Support for bridge type installation, 1400mm	PNC 206140	
• Support for bridge type installation, 1600mm	PNC 206141	
Single burner smooth plate for direct cooking - fits frontal burners only	PNC 206171	
Single burner ribbed plate for direct cooking - fits frontal burners only	PNC 206172	
Flue condenser for 1 module, 150 mm diameter	PNC 206246	
Water column with swivel arm (water column extension not included)	PNC 206289	
 Water column extension for 900 line Stainless steel double grid for 2 burners 	PNC 206290 PNC 206298	
 Chimney upstand, 800mm Back handrail 800 mm Back handrail 1200 mm Wok pan support for open burners 	PNC 206304 PNC 206308 PNC 206309 PNC 206363	
(700/900)Kit town gas nozzles (G150) for 900 gas boiling top	PNC 206384	
 Kit G.25.3 (NI) gas nozzles for 900 top gas cookers 	PNC 206457	
 Side handrail-right/left hand (900XP) 	PNC 216044	
 Frontal handrail, 800mm Frontal handrail, 1200mm Frontal handrail, 1600mm Large handrail - portioning shelf, 400mm 	PNC 216047 PNC 216049 PNC 216050 PNC 216185	
Large handrail - portioning shelf, 800mm	PNC 216186	
 2 side covering panels for top appliances 	PNC 216278	
Pressure regulator for gas units	PNC 927225	

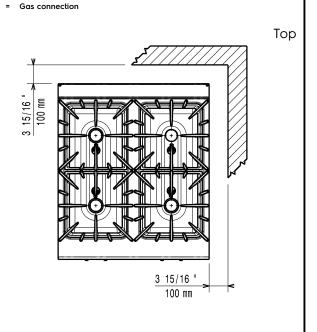




Modular Cooking Range Line 900XP 4-Eco Burner Gas Boiling Top, 10 kW







Gas

Gas Power: 40 kW

Standard gas delivery: Natural Gas G20 (20mbar)

Gas Type Option: LPG; Natural Gas

Gas Inlet: 1/2"

Key Information:

External dimensions, Width: 800 mm External dimensions, Depth: 930 mm External dimensions, Height: 250 mm Net weight: 63 kg Shipping weight: 73 kg Shipping height: 530 mm Shipping width: 1020 mm Shipping depth: 870 mm Shipping volume: 0.47 m³

ISO 9001; ISO 14001 - ISO 9001; ISO 14001 kW

Front Burners Power: 9001; ISO 14001 kW

Back Burners Power: 10 - 10 kW **Certification group:** N9CG

Back Burners Dimension -

mm Ø 100 Ø 100

Front Burners Dimension -

mm Ø 100 Ø 100

If appliance is set up or next to or against temperature sensitive furniture or similar, a safety gap of approximately 150 mm should be maintained or some form of heat insulation fitted.

